# Results from the Phase 3 PEACHTREE Clinical Trial: Systemic Therapy and the Efficacy of CLS-TA, a Post-Hoc Analysis

Retina Society 2020 Virtual Program Pauline T. Merrill, MD<sup>1</sup>
Thomas A. Ciulla, MD, MBA<sup>2</sup>

- Rush University and Illinois Retina Associates, IL, USA
- Clearside Biomedical, Inc. GA, USA

### **Financial Disclosures**

- PTM:
  - Study funding: Clearside, Gilead, Santen, NEI
  - Consulting: Santen, Eyepoint, Alimera
- TAC:
  - Employment & Financial Interest: Clearside Biomedical

## Key Takeaways

- The benefit of suprachoroidally injected CLS-TA versus the control in treating macular edema associated with noninfectious uveitis was noted regardless of administration of systemic therapy at baseline
- These results corroborate the prespecified study analyses in PEACHTREE

## Core Advantages of Treating Via the Suprachoroidal Space



#### **TARGETED**

The back of the eye is the location of many irreversible and debilitating visual impairments<sup>1</sup>

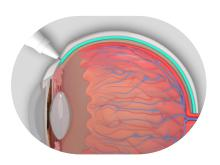
for efficacy



#### **COMPARTMENTALIZED**

Drug is compartmentalized in the suprachoroidal space, which helps keep it away from non-diseased tissues<sup>2</sup>

for safety



#### **BIOAVAILABLE**

Fluid spreads circumferentially and posteriorly when injected within the suprachoroidal space, bathing the choroid and adjacent areas with drug<sup>3</sup>

for durability

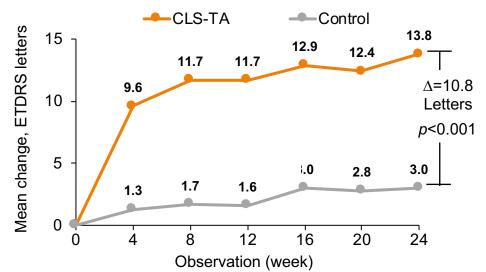
PK = pharmacokinetic

Sources 1. Rai UDJ, Young SA, Thrimawithana TR, et al. The suprachoroidal pathway: a new drug delivery route to the back of the eye. Drug Discov Today. 2015;20(4):491-495. 2. Chiang B, Jung JH, Prausnitz MR. The suprachoroidal space as a route of administration to the posterior segment of the eye. Adv Drug Deliv Rev. 2018;126:58-66. 3. Moisseiev E, Loewenstein A, Yiu G. The suprachoroidal space to a space with potential. Clin Ophthalmol. 2016;10:173-178.

## Background: Suprachoroidal Delivery of Corticosteroids

- PEACHTREE: Macular Edema in NIU met Primary Endpoint
  - 46.9% of subjects gained ≥15 BCVA letters from baseline vs. 15.6% in the control

#### Mean change from baseline in BCVA by visit



- Treatment of uveitis often requires a combination of systemic and local therapies
- This analysis explores the efficacy in patients receiving and not receiving other systemic therapies at baseline.

## Safety: PEACTHREE

IOP-Related Events	CLS-TA 4.0 mg N = 96	Control N = 64
Elevated IOP adverse events	11 (11.5%)	10 (15.6%)
IOP elevation ≥10 mmHg change from baseline at any visit*	9 (9.4%)	7 (10.9%)
IOP elevation ≥30 mmHg absolute reading at any post baseline visit*	5 (5.2%)	4 (6.3%)
Given any additional IOP-lowering medication	7 (7.3%)	6 (9.4%)
Any surgical intervention for an elevated IOP Adverse Event	0	0

- Cataract: 7.3% (7/96) in the CLS-TA arm vs. 6.3% (4/64) in the sham arm
- One serious ocular AE
  - Retinal detachment 8 weeks after CLS-TA
  - Determined to be <u>unrelated</u> to study drug by the Investigator

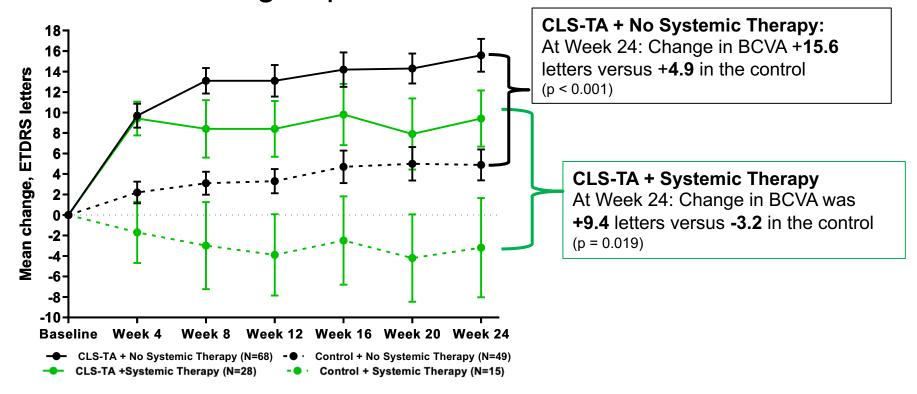
## Post Hoc Analysis: Objectives and Methods

- In PEACHTREE, enrollment criteria allowed for:
  - low dose corticosteroid or
  - stable dose of immunomodulatory therapy throughout study if no increase anticipated during study
- Post-hoc analyses were performed to evaluate improvement in BCVA and CST in subjects receiving systemic corticosteroids and/or steroidsparing therapy at baseline versus subjects receiving no systemic therapies
  - Dosage reduction / stoppage during study after baseline not accounted for in analysis

## Results

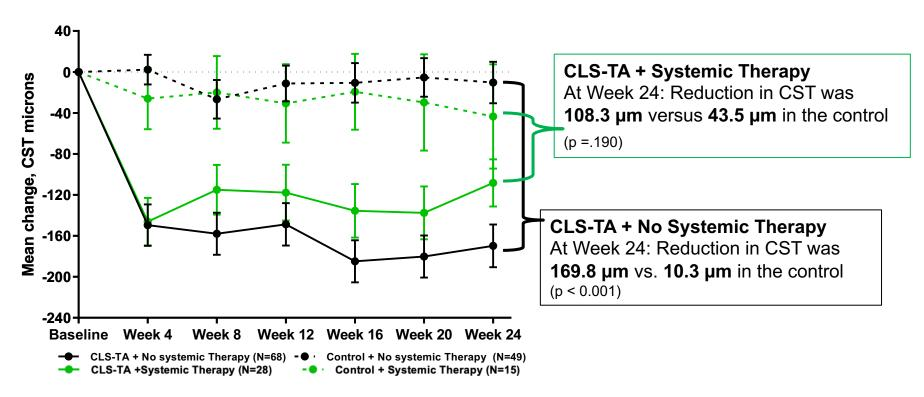
Any Systemic Steroid or Steroid-Sparing Therapy at Baseline	CLS-TA n=96	<b>Control</b> n=64
NO Systemic Therapy	68/96 (70.8%)	49/64 (76.6%)
YES Systemic Therapy (steroid and/or steroid-sparing)	28/96 (29.2%)	15/64 (23.4%)

# Mean change in BCVA significantly greater than control in both CLS-TA groups



Intention-to-treat population; LOCF imputation.

# Mean change in CST significantly greater than control in No Systemic Therapy group



Intention-to-treat population; LOCF imputation.

### Conclusion

- The benefit of suprachoroidally injected CLS-TA versus the control in treating macular edema associated with noninfectious uveitis was noted regardless of administration of systemic therapy at baseline
- These results corroborate the prespecified study analyses in PEACHTREE